SIEMENS

Data sheet US2:40CP22AA

Non-reversing NEMA contactor, Size 0, 4 power poles, Contactor amp rating 18A, 3 wire (NO aux included), 110-120/220-240VAC 60Hz coil, Non-combination type, Enclosure NEMA type (open), No enclosure



Figure similar

General technical data		
Weight [lb]	3 lb	
Height x Width x Depth [in]	4.5 × 5.75 × 3.89 in	
Protection against electrical shock	Not finger-safe	
Installation altitude [ft] at height above sea level maximum	6560 ft	
Ambient temperature [°F] during storage	-22 +149 °F	
Ambient temperature [°F] during operation	-4 +104 °F	
Ambient temperature during storage	-30 +65 °C	
Ambient temperature during operation	-20 +40 °C	
Country of origin	Mexico	

Vielded mechanical performance [hp] for three-phase AC motor • at 200/208 V rated value • at 220/230 V rated value • at 460/480 V rated value 5 hp

● at 575/600 V rated value	5 hp
Contactor	
Number of NO contacts for main contacts	4
Operating voltage for main current circuit at AC at 60 Hz maximum	600 V
Operating current at AC at 600 V rated value	18 A
Mechanical service life (switching cycles) of the main contacts typical	10000000
Auxiliary contact	
Number of NC contacts at contactor for auxiliary contacts	0
Number of NO contacts at contactor for auxiliary contacts	1
Number of total auxiliary contacts maximum	8
Contact rating of auxiliary contacts of contactor according to UL	10A@600VAC (A600), 5A@600VDC (P600)
Coil	
Type of voltage of the control supply voltage	AC
Control supply voltage	
• at DC rated value	0 0 V
• at AC at 60 Hz rated value	110 240 V
• at AC at 50 Hz rated value	0 0 V
Holding power at AC minimum	8.6 W
Apparent pick-up power of magnet coil at AC	218 V·A
Apparent holding power of magnet coil at AC	25 V·A
Operating range factor control supply voltage rated value of magnet coil	0.85 1.1
Percental drop-out voltage of magnet coil related to the input voltage	50 %
Switch-on delay time	19 29 ms
Off-delay time	10 24 ms
Enclosure	
Degree of protection NEMA rating of the enclosure	Open device (no enclosure)
Design of the housing	NA
Mounting/wiring	
(mounting position)	Vertical
(mounting type)	Surface mounting and installation
Type of electrical connection for supply voltage line- side	Screw-type terminals
Tightening torque [lbf-in] for supply	20 20 lbf·in
Type of connectable conductor cross-sections at line- side at AWG conductors single or multi-stranded	1x (14 2 AWG)

Temperature of the conductor for supply maximum permissible	75 °C
Material of the conductor for supply	AL or CU
Type of electrical connection for load-side outgoing feeder	Screw-type terminals
Tightening torque [lbf·in] for load-side outgoing feeder	20 20 lbf·in
Type of connectable conductor cross-sections at AWG conductors for load-side outgoing feeder single or multi-stranded	1x (14 2 AWG)
Temperature of the conductor for load-side outgoing feeder maximum permissible	75 °C
Material of the conductor for load-side outgoing feeder	AL or CU
Type of electrical connection of magnet coil	Screw-type terminals
Tightening torque [lbf·in] at magnet coil	5 12 lbf·in
Type of connectable conductor cross-sections of magnet coil at AWG conductors single or multi-stranded	2x (16 12 AWG)
Temperature of the conductor at magnet coil maximum permissible	75 °C
Material of the conductor at magnet coil	CU
Type of electrical connection at contactor for auxiliary contacts	Screw-type terminals
Tightening torque [lbf·in] at contactor for auxiliary contacts	10 15 lbf·in
Type of connectable conductor cross-sections at contactor at AWG conductors for auxiliary contacts single or multi-stranded	1x (12 AWG), 2x (16 14 AWG), 2x (18 16 AWG)
Temperature of the conductor at contactor for auxiliary contacts maximum permissible	75 °C
Material of the conductor at contactor for auxiliary contacts	CU
Short-circuit current rating	

Short-circuit current rating	
Design of the fuse link for short-circuit protection of	10kA@600V (Class H or K); 100kA@600V (Class R or J)
the main circuit required	
Design of the short-circuit trip	Thermal magnetic circuit breaker
Maximum short-circuit current breaking capacity (Icu)	
● at 240 V	14 A
● at 480 V	10 A
● at 600 V	10 A

Industrial Controls - Product Overview (Catalogs, Brochures,...) www.usa.siemens.com/iccatalog

Industry Mall (Online ordering system)
https://mall.industry.siemens.com/mall/en/us/Catalog/product?mlfb=US2:40CP22AA

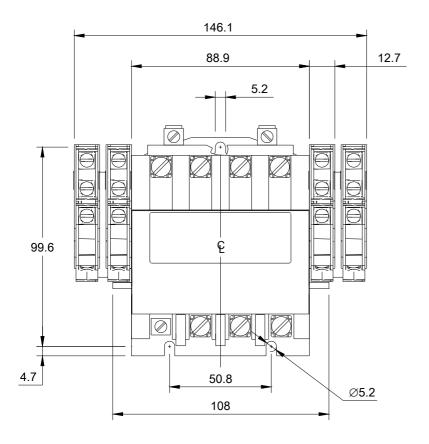
Service&Support (Manuals, Certificates, Characteristics, FAQs,...)

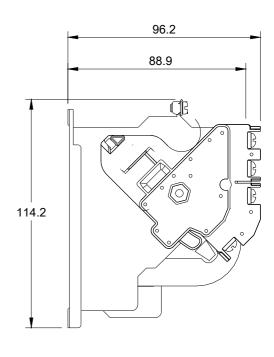
https://support.industry.siemens.com/cs/US/en/ps/US2:40CP22AA

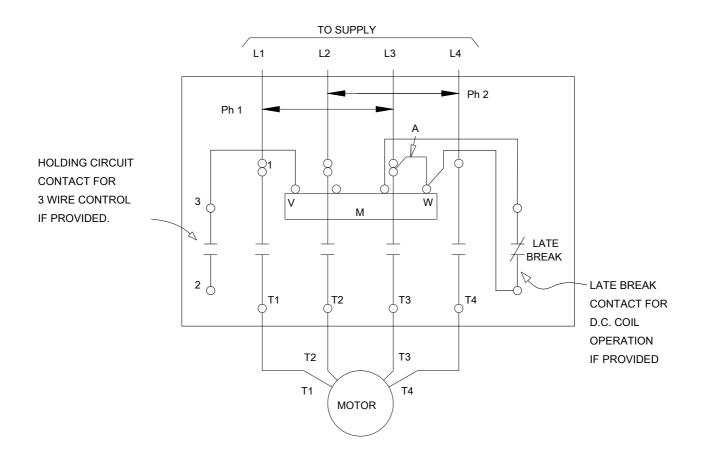
Image database (product images, 2D dimension drawings, 3D models, device circuit diagrams, EPLAN macros, ...) http://www.automation.siemens.com/bilddb/cax_de.aspx?mlfb=US2:40CP22AA&lang=en

Certificates/approvals

https://support.industry.siemens.com/cs/US/en/ps/US2:40CP22AA/certificate







D25954001

last modified: 05/08/2019