



Dialight® LED Reliant™ High Bay - UL Technical Specification Sheet - Americas



Reliant™ LED High Bay

100-277 VAC, 347-480 VAC



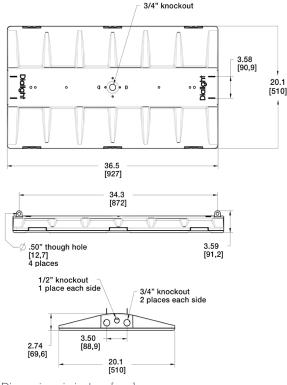
Certifications & Ratings

- UL 1598
- UL 8750
- CSA C22.2 No. 250.0
- Damp location
- L90 rated for >100,000 hours @ 25°C
- DLC Standard & Premium*
- Title 24 compliant

Features & Benefits

- 10 year warranty
- Up to 160 lm/W
- 10% up-light accessory available (most models)
- Modular configuration
- Field replaceable parts available
- Controls enabled

*Awaiting validation or certification



Dimensions in inches [mm]

Mechanical Information:

Fixture weight:

Single unit: 18 lb* (polycarbonate, 120 VAC version)
Tandem unit: 41 lb* (polycarbonate, 120 VAC version)

*Base models only - does not include add on accessories (surge, battery backup, sensor) - estimated additional 3 lb

Mounting:

Mounting: Cable/chain

Pendant mount kit available (see mounting

accessories section on page 11)

Mounting tabs: 2 per side

Cable entries: 3/4" knockout - 2 per side, 1 top

1/2" knockout - 1 per side

Wiring: 8" of flying leads within wiring cavity

Materials:

Housing: Halogen free polycarbonate

Lens: Tempered glass, polycarbonate or acrylic

Mounting tabs: 304 stainless steel

Fixture color: Grey

Consult factory for additional color options

Electrical Specifications:

Operating voltage: 100-277 VAC

347-480 VAC

Operating temperature: -40°F to +131°F (-40°C to +55°C) Battery backup: +50°F to +95°F (10°C to +35°C)

Total system power

consumption: See table

EMC: FCC Title 47, Subpart B, Section 15,

Class A

10kV

Transient protection:

347-480 VAC:

Dimming range:

100-277 VAC: 6kV (10kV optional)

THD: <20%

Power factor: >0.9

Variable dimming: 0-10 VDC

Photometric Information:

CRI: 80

Consult factory for more options available

100%-5%

CCT: 5000K (cool white)

4000K (neutral white)

Consult factory for more options available

All values typical unless otherwise stated (tolerance +/- 10%)

WARNING - INSTALLATION & SECONDARY RETENTION. Use of any Dialight products without proper installation (including secondary retention / netting) and periodic inspections could cause severe injury or death. Dialight recommends that all installations should use secondary retention / netting (appropriate to the installation environment) where applicable. It is the exclusive responsibility of the contractor, installer and/or end-user to: (a) determine the suitability of the product for its intended application; and, (b) ensure that the product is safely installed (with secondary retention / netting where appropriate) and in compliance with all applicable laws and regulations. To the extent permissible under applicable laws, Dialight disclaims all liability for personal injury and/or other damage resulting from any dislodgment or other dislocation of its products.



Ordering Information

Reliant™ LED High Bay - 100-277 VAC, 347-480 VAC



3

Most Popular Variants (consult factory for other options)										
Part Number	Form Factor	Fixture Lumens	Wattage	lm/W	Lens	Beam Distribution	Controls			
			100-277 V	AC Models						
RHU-5MC2-CDCN-NGN	Single	16,200	123	132	Diffused Polycarbonate	Medium	Dimming			
RHU-5MC2-CFCN-NGN	Single	16,200	123	132	Diffused Polycarbonate	Medium	Occupancy Sensor			
RHU-7MC2-CDCN-NGF	Single	18,000	123	146	Tempered Glass	Medium	Dimming			
RHU-7MC2-CDCN-NGN	Single	18,000	123	146	Tempered Glass	Medium	Dimming			
RHU-7MC2-CFCN-NGN	Single	18,000	123	146	Tempered Glass	Medium	Occupancy Sensor			
RHU-5MC2-EDCN-NGN	Single	21,100	163	129	Diffused Polycarbonate	Medium	Dimming			
RHU-7MC2-EDCN-NGN	Single	23,520	163	144	Tempered Glass	Medium	Dimming			
RHU-5MC2-FDCN-NGN	Single	26,400	199	133	Diffused Polycarbonate	Medium	Dimming			
RHU-7AC2-FDCN-NGN	Single	29,400	199	148	Tempered Glass	Aisle	Dimming			
RHU-7MC2-FDCN-NGN	Single	29,400	199	148	Tempered Glass	Medium	Dimming			
RHU-7MC2-FDCN-NGN	Single	29,400	199	148	Tempered Glass	Medium	Occupancy Sensor			
RHU-7MC2-FDCN-NGF	Single	29,400	199	148	Tempered Glass	Medium	Dimming			
RHU-5MC2-HDCN-NGN	Single	31,500	239	132	Diffused Polycarbonate	Medium	Dimming			
RHU-7MC2-HDCN-NGN	Single	34,500	239	144	Tempered Glass	Medium	Dimming			
RHU-7MC2-LDEN-NGN	Tandem Side By Side	47,000	325	145	Tempered Glass	Medium	Dimming			
RHU-7MC2-NDEN-NGN	Tandem Side By Side	58,800	398	148	Tempered Glass	Medium	Dimming			
RHU-7MC2-RDEN-NGN	Tandem Side By Side	69,000	478	144	Tempered Glass	Medium	Dimming			
			347-480 V	AC Models						
RHU-5MC9-CDCN-NGN	Single	16,200	125	130	Diffused Polycarbonate	Medium	Dimming			
RHU-7MC9-EDCN-NGN	Single	23,500	166	142	Tempered Glass	Medium	Dimming			
RHU-5MC9-FDCN-NGN	Single	26,400	203	130	Diffused Polycarbonate	Medium	Dimming			
RHU-7MC9-FDCN-NGN	Single	29,400	203	145	Tempered Glass	Medium	Dimming			
RHU-7MC9-HDCN-NGN	Single	34,550	244	142	Tempered Glass	Medium	Dimming			
RHU-7MC9-LDEN-NGN	Tandem Side By Side	47,000	331	142	Tempered Glass	Medium	Dimming			
RHU-7MC9-NDEN-NGN	Tandem Side By Side	58,800	406	145	Tempered Glass	Medium	Dimming			
RHU-7MC9-RDEN-NGN	Tandem Side By Side	69,100	487	142	Tempered Glass	Medium	Dimming			

All values typical unless otherwise stated (tolerance +/- 10%)

DISCLAIMER. All product information provided is, to the best of Dialight's knowledge, accurate as of the date of publication. When ordering, refer to www.dialight.com for current versions of: (a) relevant product documentation (including the relevant product data sheets); (b) Dialight arms and conditions of sale; and, (c) the relevant product warranty. To the extent that any contract is deemed formed between Dialight and the purchaser of Dialight products and/or an end-user, versions of documents available at www.dialight.com, as at the date of sale shall be the versions incorporated therein. In the event of any discrepancy between this document or information provided at www.dialight.com, the latter shall prevail.



Ordering Information

Reliant™ LED High Bay - 100-277 VAC, 347-480 VAC



Project ii	niormation	Specific	cations		
Part Number:					
Project:					
Fixture Type:	Date:				
Tixture Type.	Duto.				
Ordering Information					
RH - U Product Code Cert. Lens Material	Beam CCT & Oper. Lume Dist. CRI Voltage Type		- N - G -		
Product Code	Beam Distribution	Lumen Type	Hardware Accessories		
RH Reliant™ High Bay	A Aisle	C 18,000 Lumens	N No Cord		
	M Medium	E 23,500 Lumens	2 6' 18-3 STOOW Power Cord		
	P Aisle Distribution with 10% Up-Light (Factory Installed)	F 29,400 Lumens	3 12' 18-3 STOOW Power Cord		
Certification	Q Medium Distribution with 10% Up-Light (Factory Installed)	H 34,600 Lumens Tandem Models			
U UL 1598, CSA	* Field installable up-light accessory available	L 47,000 Lumens	Electrical Accessories		
		N 58,800 Lumens	N No Option		
	CCT & CRI	R 69,100 Lumens			
Lens Material	C Cool White 5000K - 80 CRI	Controls	Finish		
2 Acrylic - Clear	N Neutral White 4000K - 80 CRI	D Dimming (0-10V)	G Gray		
4 Polycarbonate - Clear		F Occupancy Sensor FSP-212			
5 Polycarbonate - Diffused		G Occupancy Sensor, Bluetooth FSP-321B			
7 Tempered Glass - Clear	Operating Voltage	J IntelliLED™ Wireless Controls	Battery		
	2 100-277 VAC,6kV Surge Protection		F Standard Battery Backup - 5W		
	8 100-277 VAC, 10kV Surge Protection	Configuration	G Battery Backup - 10W		
	9 347-480 VAC	C Single	N No Option		
	10kV Surge Protection	E Tandem Side by Side			

Notes

- 1) Lumen type based on using a glass lens, medium optic, cool white, 80 CRI. See tables for lumens when changing options.
- 2) For Lumen types $\mathbf{L},\,\mathbf{N},\,\mathbf{R},\,$ use Mounting Option \mathbf{E} Tandem Side by Side.
- 3) Up-light accessory available with Lumen Type C, E, F, L, N models only.

DISCLAIMER. All product information provided is, to the best of Dialight's knowledge, accurate as of the date of publication. When ordering, refer to www.dialight.com for current versions of: (a) relevant product documentation (including the relevant product data sheets); (b) Dialight and and conditions of sale; and, (c) the relevant product warranty. To the extent that any contract is deemed formed between Dialight and the purchaser of Dialight products and/or an end-user, versions of documents available at www.dialight.com, as at the date of sale shall be the versions incorporated therein. In the event of any discrepancy between this document or information provided at www.dialight.com, the latter shall prevail.



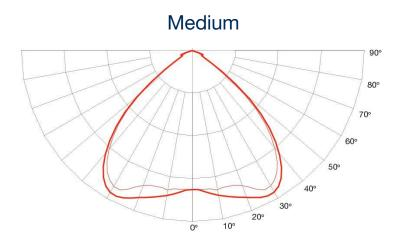
Lumen Tables

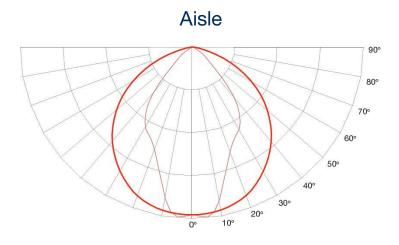
				100-277 VA	C			
CRI	Output Family	Beam Distribution	Lens	Wattage	Lumens 5000K CCT	5000K CCT lm/W	Lumens 4000K CCT	4000K CCT lm/W
			Glass		69,090	145	67,708	142
		Aisle	Acrylic Clear] [68,385	143	67,017	140
		Alsie	Polycarbonate - Clear] [64,860	136	63,563	133
80	70.500		Polycarbonate - Diffused	478	62,040	130	60,799	127
80	70,500		Glass	1 4/8	69,090	145	67,708	142
		Medium	Acrylic Clear] [68,385	143	67,017	140
		iviedium	Polycarbonate - Clear] [64,860	136	63,563	133
			Polycarbonate - Diffused	1 [62,040	130	60,799	127
	Ì		Glass		58,800	148	57,624	145
			Acrylic Clear	1 [58,200	146	57,036	143
		Aisle	Polycarbonate - Clear	1 [55,200	139	54,096	136
00	00.000		Polycarbonate - Diffused	1	52,800	133	51,744	130
80	60,000		Glass	398	58,800	148	57,624	145
			Acrylic Clear	1 1	58,200	146	57,036	143
		Medium	Polycarbonate - Clear	1 1	55,200	139	54,096	136
			Polycarbonate - Diffused	1 1	52,800	133	51,744	130
			Glass		47,040	145	46,099	142
			Acrylic Clear	j t	46,560	143	45,629	140
		Aisle	Polycarbonate - Clear	1 1	44,160	136	43,277	133
			Polycarbonate - Diffused	1 1	42,240	130	41,395	127
80	48,000		Glass	325	47,040	145	46,099	142
			Acrylic Clear	1 1	46,560	143	45,629	140
		Medium	Polycarbonate - Clear	1 1	44,160	136	43,277	133
			Polycarbonate - Diffused	1 1	42,240	130	41,395	127
			Glass	i	34,545	145	33,854	142
			Acrylic Clear	1 1	34,193	143	33,509	140
		Aisle	Polycarbonate - Clear	1 1	32,430	136	31,781	133
			Polycarbonate - Diffused	1 1	31,020	130	30,400	127
80	35,250		Glass	239	34,545	145	33,854	142
			Acrylic Clear	1 1	34,193	143	33,509	140
		Medium	Polycarbonate - Clear	1 1	32,430	136	31,781	133
			Polycarbonate - Diffused	1 1	31,020	130	30,400	127
			Glass		29,400	148	28,812	145
			Acrylic Clear	1 1	29,100	146	28,518	143
		Aisle	Polycarbonate - Clear	1 1	27,600	139	27,048	136
			Polycarbonate - Diffused	1 1	26,400	133	25,872	130
80	30,000		Glass	199	29,400	148	28,812	145
			Acrylic Clear	1 1	29,100	146	28,518	143
		Medium	Polycarbonate - Clear	1 1	27,600	139	27,048	136
			Polycarbonate - Diffused	1 1	26,400	133	25,872	130
			Glass	 	23,520	145	23,050	142
			Acrylic Clear	1 1	23,280	143	22,814	140
		Aisle	Polycarbonate - Clear	1 1	22,080	136	21,638	133
			Polycarbonate - Diffused	1 1	21,120	130	20,698	127
80	24,000		Glass	163	23,520	145	23,050	142
			Acrylic Clear	1 h	23,280	143	22,814	140
		Medium	Polycarbonate - Clear	- I	22,080	136	21,638	133
			Polycarbonate - Diffused	1 h	21,120	130	20,698	127
			Glass		18,032	147	17,671	144
			Acrylic Clear	{	17,848	146	17,671	144
		Aisle		{				
			Polycarbonate - Clear	- I	16,928	138	16,589	135
80	18,400		Polycarbonate - Diffused	123	16,192	132	15,868	130
			Glass		18,032	147	17,671	144
		Medium	Acrylic Clear		17,848	146	17,491	143
			Polycarbonate - Clear	, ,	16,928	138	16,589	135
			Polycarbonate - Diffused		16,192	132	15,868	130
70	18,400	Aisle	Glass	123	19,294	158	18,908	154
-	1	Medium	Glass		19,294	158	18,908	154

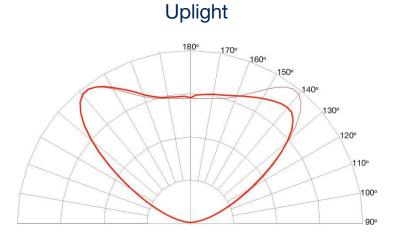
DISCLAIMER. All product information provided is, to the best of Dialight's knowledge, accurate as of the date of publication. When ordering, refer to www.dialight.com for current versions of: (a) relevant product documentation (including the relevant product data sheets); (b) Dialight arms and conditions of sale; and, (c) the relevant product warranty. To the extent that any contract is deemed formed between Dialight and the purchaser of Dialight products and/or an end-user, versions of documents available at www.dialight.com, as at the date of sale shall be the versions incorporated therein. In the event of any discrepancy between this document or information provided at www.dialight.com, the latter shall prevail.



Beam Distribution







DISCLAIMER. All product information provided is, to the best of Dialight's knowledge, accurate as of the date of publication. When ordering, refer to www.dialight.com for current versions of: (a) relevant product documentation (including the relevant product data sheets); (b) Dialight and and conditions of sale; and, (c) the relevant product warranty. To the extent that any contract is deemed formed between Dialight and the purchaser of Dialight products and/or an end-user, versions of documents available at www.dialight.com, as at the date of sale shall be the versions incorporated therein. In the event of any discrepancy between this document or information provided at www.dialight.com, the latter shall prevail.

7



Inrush Current / Circuit Breakers

Model	Max Wattage	Inrush Current @ Input Voltage			Approx. Time Duration (T50) of Inrush Current			Max # of Lights per Breaker @100 VAC			Max # of Lights per Breaker @120 VAC			Max # of Lights per Breaker @277 VAC		
		100 VAC	120 VAC	277 VAC	100 VAC	120 VAC	277 VAC	C10	B16	C16	C10	B16	C16	C10	B16	C16
18k	142	6.5A	7.7A	18A	1.5ms	1.5ms	1.5ms	5	8	8	6	10	10	14	22	22
18k-U	152	6.5A	7.7A	18A	1.5ms	1.5ms	1.5ms	5	7	7	6	9	9	13	20	20
24k	188	6.5A	7.7A	18A	1.5ms	1.5ms	1.5ms	4	6	6	5	7	7	10	17	17
24k-U	205	6.5A	7.7A	18A	1.5ms	1.5ms	1.5ms	3	6	6	4	7	7	9	15	15
30k	232	6.5A	7.7A	18A	1.5ms	1.5ms	1.5ms	3	5	5	4	6	6	8	13	13
30k-U	257	6.5A	7.7A	18A	1.5ms	1.5ms	1.5ms	3	4	4	3	5	5	8	12	12
36k	267	6.5A	7.7A	18A	1.5ms	1.5ms	1.5ms	3	4	4	3	5	5	7	11	11
48k	376	13A	15.4A	36A	1.5ms	1.5ms	1.5ms	2	3	3	2	3	3	5	8	8
48k-U	410	13A	15.4A	36A	1.5ms	1.5ms	1.5ms	1	3	3	2	3	3	4	7	7
60k	464	13A	15.4A	36A	1.5ms	1.5ms	1.5ms	1	2	2	2	3	3	4	6	6
60k-U	514	13A	15.4A	36A	1.5ms	1.5ms	1.5ms	1	2	2	1	2	2	4	6	6
72k	534	13A	15.4A	36A	1.5ms	1.5ms	1.5ms	1	2	2	1	2	2	3	5	5

⁻U = 10% up-light accessory models

Model	Max Wattage	Inrush Current @ Input Voltage		Approx. Time of Inrush		Lights pe @ 347 VAC		Max # of Lights per Breaker @ 480VAC			
		347 VAC	480 VAC	347 VAC	480 VAC	C10	B16	C16	C10	B16	C16
18k	134	4A	5.6A	1.8ms	1.8ms	18	29	29	25	40	40
18k-U	152	4A	5.6A	1.8ms	1.8ms	16	26	26	22	35	35
24k	177	4A	5.6A	1.8ms	1.8ms	14	22	22	19	30	30
24k-U	198	4A	5.6A	1.8ms	1.8ms	12	20	20	17	27	27
30k	224	4A	5.6A	1.8ms	1.8ms	11	18	18	15	24	24
30k-U	245	4A	5.6A	1.8ms	1.8ms	10	16	16	14	22	22
36k	264	4A	5.6A	1.8ms	1.8ms	9	15	15	13	21	21
48k	354	8A	11.2A	1.8ms	1.8ms	7	11	11	9	15	15
48k-U	396	8A	11.2A	1.8ms	1.8ms	6	10	10	8	13	13
60k	448	8A	11.2A	1.8ms	1.8ms	5	9	9	7	12	12
60k-U	490	8A	11.2A	1.8ms	1.8ms	5	8	8	7	11	11
72k	528	8A	11.2A	1.8ms	1.8ms	4	7	7	6	10	10

⁻U = 10% up-light accessory models

DISCLAIMER. All product information provided is, to the best of Dialight's knowledge, accurate as of the date of publication. When ordering, refer to www.dialight.com for current versions of: (a) relevant product documentation (including the relevant product data sheets); (b) Dialight arms and conditions of sale; and, (c) the relevant product warranty. To the extent that any contract is deemed formed between Dialight and the purchaser of Dialight products and/or an end-user, versions of documents available at www.dialight.com, as at the date of sale shall be the versions incorporated therein. In the event of any discrepancy between this document or information provided at www.dialight.com, the latter shall prevail.



Lumen Maintenance Factor

	% Lumen Output (Models ≤ 24k lm)												
Amk	pient		Hours										
Tempe	erature	0 15000 30000 45000 60000 75000 90000					90000	100000	150000				
25°C	77°F	100%	98%	96%	95%	94%	92%	91%	90%	86%			
30°C	86°F	99%	97%	95%	94%	93%	92%	90%	89%	85%			
35°C	95°F	98%	96%	95%	93%	92%	91%	90%	89%	85%			
40°C	104°F	97%	95%	94%	93%	91%	90%	89%	88%	84%			
45°C	113°F	97%	94%	93%	92%	90%	89%	88%	87%	83%			
50°C	122°F	96%	94%	92%	91%	90%	88%	87%	86%	83%			
55°C	131°F	95%	93%	91%	90%	89%	88%	87%	86%	82%			

	% Lumen Output (25k lm < Models < 30k lm)											
Amk	oient	Hours										
Tempe	erature	0	15000	30000	45000	60000	75000	90000	100000	150000		
25°C	77°F	100%	98%	96%	95%	94%	92%	91%	90%	86%		
30°C	86°F	99%	97%	96%	94%	93%	92%	90%	90%	86%		
35°C	95°F	99%	96%	95%	94%	93%	91%	90%	89%	85%		
40°C	104°F	98%	95%	94%	93%	91%	90%	89%	88%	84%		
45°C	113°F	97%	94%	93%	92%	90%	89%	88%	87%	83%		
50°C	122°F	89%	87%	85%	84%	83%	82%	81%	80%	76%		
55°C	131°F	75%	73%	72%	71%	70%	69%	68%	67%	64%		

	% Lumen Output (31k lm < Models < 36k lm)											
Amk	oient	Hours										
Tempe	erature	0	15000	30000	45000	60000	75000 90000		100000	150000		
25°C	77°F	100%	98%	96%	95%	94%	92%	91%	90%	86%		
30°C	86°F	99%	97%	96%	94%	93%	92%	90%	90%	85%		
35°C	95°F	98%	96%	95%	93%	92%	91%	90%	89%	85%		
40°C	104°F	95%	93%	92%	90%	89%	88%	87%	86%	82%		
45°C	113°F	84%	82%	81%	80%	79%	78%	77%	76%	73%		
50°C	122°F	72%	70%	69%	68%	67%	66%	65%	65%	62%		
55°C	131°F	60%	59%	58%	57%	56%	55%	55%	54%	52%		

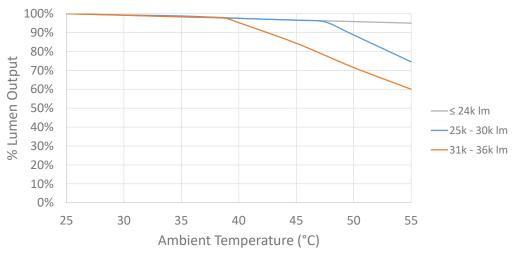
All tables are for single unit models only. For tandem models, 48k similar to 24k, 60k is similar to 30k, and 72k is similar to 36k.

DISCLAIMER. All product information provided is, to the best of Dialight's knowledge, accurate as of the date of publication. When ordering, refer to www.dialight.com for current versions of: (a) relevant product documentation (including the relevant product data sheets); (b) Dialight and and conditions of sale; and, (c) the relevant product warranty. To the extent that any contract is deemed formed between Dialight and the purchaser of Dialight products and/or an end-user, versions of documents available at www.dialight.com, as at the date of sale shall be the versions incorporated therein. In the event of any discrepancy between this document or information provided at www.dialight.com, the latter shall prevail.

9

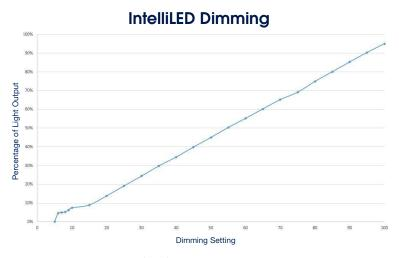


Thermal Roll-Off

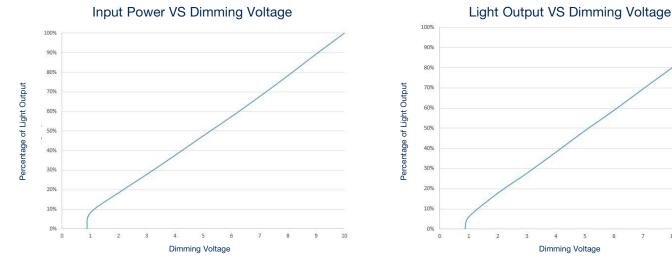


For single unit models only. For tandem models, 48k similar to 24k, 60k is similar to 30k, and 72k is similar to 36k.

Dimming Characterization



0-10V Dimming



DISCLAIMER. All product information provided is, to the best of Dialight's knowledge, accurate as of the date of publication. When ordering, refer to www.dialight.com for current versions of: (a) relevant product documentation (including the relevant product data sheets); (b) Dialight terms and conditions of sale; and, (c) the relevant product warranty. To the extent that any contract is deemed formed between Dialight and the purchaser of Dialight products and/or an end-user, versions of documents available at www.dialight.com, as at the date of sale shall be the versions incorporated therein. In the event of any discrepancy between this document or information provided at www.dialight.com, the latter shall prevail.



Mounting Accessories



RH-MCAB-5 (6' option) RH-MCAB-10 (10' option) RH-MCAB-15 (16' option) RH-MCAB-20 (22' option)

- · Wire rope hanging kit
- Includes electro-galvanized steel looped end wires (2x), wire locking devices (2x) & v-hangers (2x)



RH-YCAB-5 (6' option) RH-YCAB-10 (10' option) RH-YCAB-20 (22' option)

- · Wire rope hanging kit
- Includes electro-galvanized steel y-hook wires (2x) and wire locking devices (2x)



RH-CHAIN-3 (3' option) RH-CHAIN-4 (4' option) RH-CHAIN-6 (6' option)

- · Jack chain hanging kit
- Includes steel chains (2x), s-hooks (4x), and v-hangers (2x)



RH-VHANGER

• 304 stainless steel v-hangers (2x)



RH-PENDANT-BRKT

- 34" NPT pendant mount kit
- Includes low copper A360 aluminum die cast adapter and hardware



RH-TANBRKT-SBS

- Side-by-side tandem kit
- Includes 304 stainless steel brackets, hardware, and wire harnesses

Additional Accessories

For use as replacement parts or for field customized projects.



RH-WIRELESS-1

· IntelliLED wireless control kit



RH-WS-OCC-212

- WattStopper FSP-212 occupancy sensor kit
- · Adjustable via dipswitch on sensor
- PIR (Passive Inferred) occupancy sensing / daylight harvesting
- Time delay: 30 sec.-30 min.; default 15 minute



RH-WS-OCC-321

- WattStopper FSP-321 occupancy sensor kit
- Configurable and adjustable via Legrand's Bluetooth enable app.
- PIR (Passive Inferred) occupancy sensing / daylight harvesting
- Time delay: 5 min.-30 min.; default 15 minute



RH-UPL-CWB (CW) RH-UPL-NWB (NW)

- Direct up-lighting kit set of 2
- For use with 18k, 24k, 48K models



RH-UPL-CWC (CW) RH-UPL-NWC (NW)

- Direct up-lighting kit set of 2
- For use with 30K, 60K models



RH-EBU-800

- 5W battery backup kit
- RH-EBU-1500
- 10W battery backup kit



RH-10KV-277

- 100–277 VAC surge protection kit RH-10KV-480
- 347-480 VAC surge protection kit

DISCLAIMER. All product information provided is, to the best of Dialight's knowledge, accurate as of the date of publication. When ordering, refer to www.dialight.com for current versions of: (a) relevant product documentation (including the relevant product data sheets); (b) Dialight terms and conditions of sale; and, (c) the relevant product warranty. To the extent that any contract is deemed formed between Dialight and the purchaser of Dialight products and/or an end-user, versions of documents available at www.dialight.com as at the date of sale shall be the versions incorporated therein. In the event of any discrepancy between this document or information provided at www.dialight.com, the latter shall prevail.

North American HQ

1501 Route 34 South Farmingdale, NJ 07727

info@dialight.com

Houston

16830 Barker Springs Rd

Brazil

Alameda Mercurio, 225 – American Park Empresarial NR Indaiatuba - SP - 13347- 662

Tel: +55 (19) 3113-4300 Fax: +55 (19) 3113-4300

brasil@dialight.com

WARNING / DISCLAIMERS:
Installation & secondary retention. The use of this product without proper installation (including secondary retention / netting) and periodic inspections, could cause severe injury or death. Dialight recommends that all installations should use secondary retention / netting (appropriate to the installation environment) as applicable. Dialight products are intended for ultimate purchase, installation and operation by knowledgeable persons trained in the functional assessment, installation, use and maintenance of such products and all customers (including but not limited to end customers) are responsible for assessing the suitability of Dialight products for any given installation requirement. It is the exclusive responsibility of the contractor, installer and/or end-user to: (a) determine the suitability of the product for its intended application; and, (b) ensure that the product is safely installed (with secondary retention / netting as appropriate) and in compliance with all applicable laws and regulations. Product specifications & warranties. All product information provided is, to the best of Dialight's knowledge, accurate as of the date of publication. All values and performance data herein are design or typical values when measured under laboratory conditions. The information herein is subject to change without notice. The products / software detailed herein are subject to applicable warranties and terms and conditions of use/purchase. Unless agreed otherwise in writing by an authorized representative of Dialight, Dialight toes not represent that its products are fit for any particular purpose and accepts no liability for the installation and/or unauthorised use of its products. When ordering, refer to www.dialight.com for current versions of: (a) relevant product documentation (including relevant product data sheets); (b) Dialight terms and conditions of sale; and, (c) the relevant product varranties. To the extent that any contract is deemed formed between Dialight and the purcha